Active and reactive power meters and Power factor meters with exchangeable scales EQxx07A and YQxx07A



EQ0207A AND EQ2207A





Picture 1: Wattmeters and varmeters EQ0207A, EQ2207A

FEATURRES:

- Mounting in compliance with DIN 43700
- Measurement of:
 - Power factor (YQ) or
 - Active, reactive and apparent power (EQ)
 Single or three phase, 3 or 4 wire, balanced or unbalanced connection
- Power supply from measuring power system or separate
- Low self-consumption
- Wide frequency range of operation
- Exchangeable scale
- Protective cover for terminals (optional)

CONSTRUCTION

The instrument operates on fast sampling method of input quantities (current and voltage) on all tree phases. From the input data microprocessor calculates active, apparent power (EQ) or power factor (YQ). Meter comprises current transformers, voltage dividers, microcontroller an power supply unit. Measuring system with moving coil is connected to the microcontroller. The instrument scale is calibrated on W, var or $\cos \phi$, considering ratios of current and voltage transformers. Long term stability is achived by storing setup and calibration constants into microcontroller. Easy and fast scale excange is posible because of the meter's costruction.

TECHNICAL DATA

AMBIENT CONDITIONS JVF (DIN 40 040)

Climatic conditions:

Standards **EN 60051-1**: 1995/01 **EN 60051-2**: 1984

EN 60051-9: 1988

Temperature:

Reference range of operation $+18 \dots +28^{\circ}\text{C}$ Nominal range of operation $-25 \dots +55^{\circ}\text{C}$ Storing $-40 \dots +70^{\circ}\text{C}$

Humidity up to 80% (without condensing)

ACCURACY:

accuracy class
 1,5

YQ0207A AND YQ2207A





Picture 2: Wattmeters and varmeters YQ0207A, YQ2207A

Ship version

Special "ship version" are delivered for building into ships. These are mechanically resistive instruments which correspond to the rules of construction of seagoing ships. The instrument case is marked by an anchor: \ddots and a capital letter L at the end of the type designation (EQ0107L / YQ0107L).

VOLTAGE INPUT:

- Nominal voltage (Un(L-N) / Un(L-L) AC) 57.7V / 100V, 63.5V / 110V, 230V / 400V AC
- Consumption <0.1 VA per phase
- Overload capacity 1.5 x Un continuously, 2 x Un for 10 s

CURRENT INPUT

- Nominal current (In)
 Consumption
 -/1 A or -/5 A
 <0.1 VA per phase
- Overload capacity

3 x in continuously, 25 x in for 3 s, 50 x in for 1 s

FREQUENCY

Nominal frequency (fn) 50/60Hz
 Measuring range 45Hz to 65Hz

HOUSING:

Material of housing: PC/ABS

non-flammable, according to UL 94 V-0

Enclosure protection: case IP 52

terminal contacts IP 00

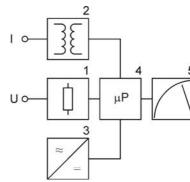
(IP 20 for connection terminals) according to EN 60529: 1989

Operating position

Vertical

Weight:

below 500g



Picture 3: Block diagram

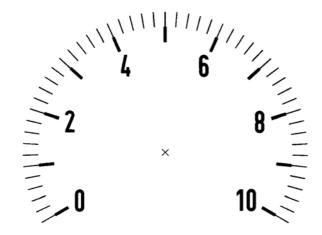
WWW.ISKRA-MIS.SI Page 1

REGULATIONS:

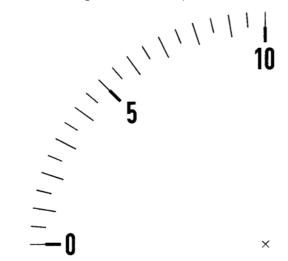
Protection: Protection class II
 Aux. supply AC 600 V, installation category III
 Aux. supply AC / DC 300 V, installation category III
 Pollution degree 2

 Test voltage: 3.7 kV rms according to EN 61010-1: 1990

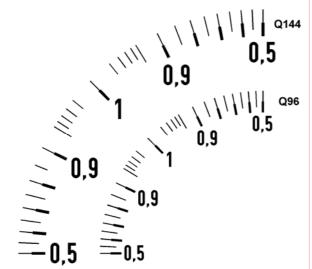
SCALE



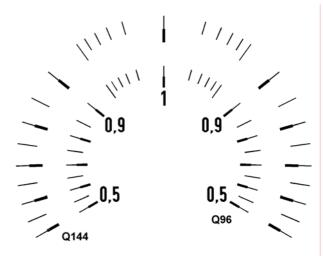
Picture 4: Drawing of skale: EQ2207A)



Picture 5: Drawing of skale: EQ0207A



Picture 6: Drawing of skale: YQ0107A, YQ0207A

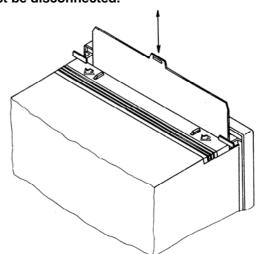


Picture 7: Drawing of skale: YQ2107A, YQ2207A

EXCHANGING OF SCALES

Press the cover, on top of the instrument, in the direction of the arrow and extract the scale with a suitable tool. After exchanging the scale, carefully close the opening with the cover.

During the replacement procedure the instrument must be disconnected.



Picture 8a: Exchanging of scales



Picture 8b: Exchanging of scales

WWW.ISKRA-MIS.SI Page 2

END SCALE VALUE (EQ):

The end scale value is determined as follows:

The power to be measured by the instrument can be calculated by using one of the formula below:

<u>active</u>	<u>reactive</u>
3 U I cosφ	3 U I sinφ
√3U I cosφ	√3U I sinφ
3 U I cosφ	3 U I sinφ
	3 U I cosφ √3U I cosφ

U in equations the phase voltage in single-phase system, line voltage in three-phase 3-wire system, and phase voltage in three-phase 4-wire systems.

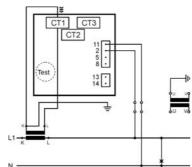
According to the calculated value, one of the following standard end scale values and their decade are chosen: 1-1, 2-1, 5-2-2, 5-3-4-5-6-7, 5-8

Accordingly, it has been considered that the scale factor, i.e. the relation between the end scale value and the apparent power ($\cos \varphi$ or $\sin \varphi$ is 1) must be within limits of 0,6 ... 1,2.

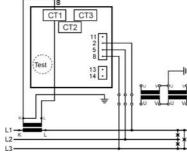
CONNECTION DIAGRAMS

Power metres' and power factor's voltage inputs can be connected directly to the low-voltage network, or to the high-voltage network via high-voltage transformer.

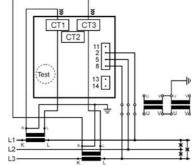
Power metres' and power factor's current inputs can be connected to the low-voltage network via current transformer or to the high-voltage network via highvoltage current transformer.



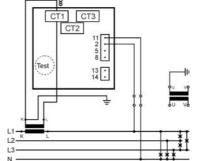
Picture 9: Single phase system (1b)



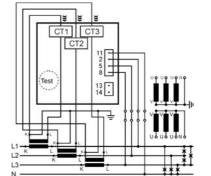
Picture 10:Three phase system (three wire balanced - 3b)



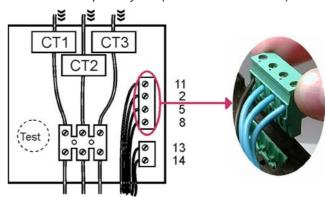
Picture 11 :Three phase system (three wire unbalanced - 3u)



Picture 12:Three phase system (four wire balanced - 4b)



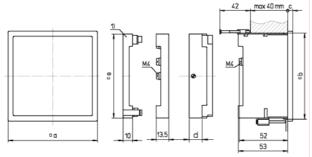
Picture 13:Three phase system (four wire unbalanced - 4u)



Picture 14:Connections for full equipped device, position of battery and picture of connectors

WWW.ISKRA-MIS.SI Page 3

DIMENSIONAL DRAWINGS:



Picture 15: Dimensional drawing EQxx07A and YQxx07A (all dimensions are in mm)

1. Protective cover (on special request)

Tyrno		EQ0107A	EQ2107A	EQ0207A	EQ2207A
Туре		YQ0107A	YQ2107A	YQ0207A	YQ2207A
Bezel height (mm)	□ a	144	144	96	96
Panel cut-out (mm)	□ b	138 ^{+1,0}	138 ⁺¹	92 ^{+0,8}	92 ^{+0,8}
Bezel height (mm)	С	144	144	96	96
Protect cover (mm)	e -	90	90	90	90
Scales length (mm)		135	135	95	95
Base (mm)	□ d	54	54	28	54
Weight approx. (kg)		0,9	1,1	0,5	0,7

Table 1: Dimensions and weight

SPECIFICATION AND ORDERING INFORMATION

Instrument:

For ordering it is necessary to specify:

- Type of instrument.
- Type of system
- Rated current or current ratio.
- Rated voltage or voltage ratio.
- End scale value acc. to technical data.
- Auxilary power supply.

When ordering "ship version" it is necessary to add a capital letter L at the end of the type designation. Ship version is available only for YQ0207L and EQ0207L.

When ordering scales the same data as in case of ordering the instrument must be state.

ORDERING EXAMPLE:

Instrument for measuring of power factor in single phase system, voltage 230 V, 5 A, measuring range 0.5 cap. ...1... 0.5 ind.

YQ0207 - 1b, 230 V, 5 A, 0.5 cap. ...1... 0.5 ind.

XQ0207A; a; bA; cV; d; (e); f; g

De	scription	Code					
Ту	pe of instrument	:					
v	Instrument	Power meter	Е				
X	specfications	Factor meter	Υ				
Inputs:							
Type of system							
а	Type of connection	Single phase system (1b)	1B				
		Three phase system (three wire balanced - 3b)	3B				
		Three phase system (three wire unbalanced - 3u)	3U				
		Three phase system (four wire balanced - 4b)	4B				
		Three phase system (four wire unbalanced - 4u)	4U				
Nominal input voltage							
ь	Magazina rango	1 A	1				
b Measuring range		5 A	5				
		Nominal input current					
		57.74 V _{L-N}	57.74				
С	Measuring range phase to neutral	63.5 V _{L-N}	63.5				
	•	230 V _{L-N}	230				
En	d scale value:						
	For EQxxxx	any <= calculated max value ¹⁾	x W				
d	For YQxxxx	0,5 cap 1 0,5 ind.	1				
	101100	0,8 cap 1 0,3 ind.	2				
Type of power meter							
е	EQxxxx only	Wat, Var or VA meter	W/Q/S				
Au	xiliary power sup	ply:					
f	Type of power	No external supply	-				
	supply	AC auxiliary power supply	Α				
	Value of power supply voltage (only for AC power supply)	57.74 V _{L-N}	E 57.74				
g		100 V _{L-N}	E 100				
		110 V _{L-N}	E 110				
		230 V _{L-N}	E 230				
		400 V _{L-N}	E 400				
		500 V _{L-N}	E 500				

Table 2: Ordering information

SPECIAL VERSIONS:

- Special marking on scale or blank scale
- Empty scale
- Ship version (YQ0207L and EQ0207L only)
- A protective cover against live parts
- Zero on any point of the scale







Iskra MIS, d.d. Ljubljanska c. 24a, SI-4000 Kranj, Slovenia

Tel.: +386 4 237 21 12, Fax: +386 4 237 21 29 E-mail: info@iskra-mis.si, www.iskra-mis.si



⁾ See End Scale Value chapter on Page 3.